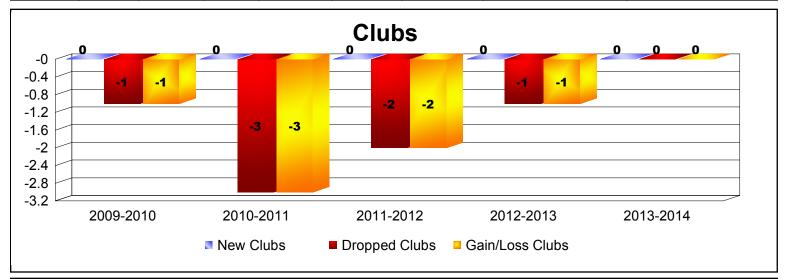
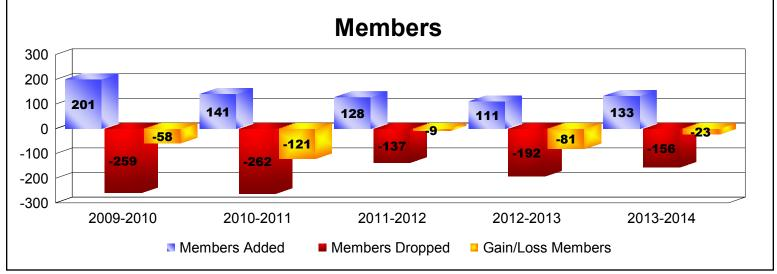
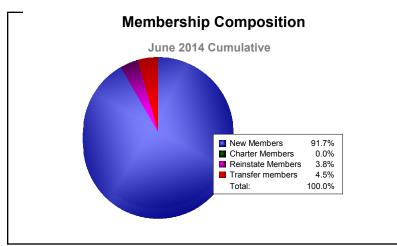
District 32 D

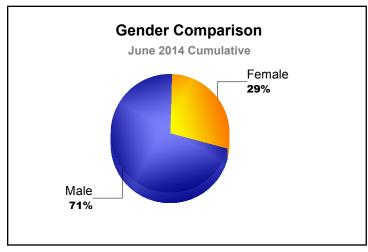
As of June 2014 Cumulative

Year	New Clubs	Dropped Clubs	Gain/ Loss Clubs	New Members	Charter Members	Reinstate Members	Transfer Members	Total Member Added	Total Members Dropped	Gain/ Loss Members
2009-2010	0	-1	-1	120	3	31	47	201	-259	-58
2010-2011	0	-3	-3	120	0	4	17	141	-262	-121
2011-2012	0	-2	-2	108	0	8	12	128	-137	-9
2012-2013	0	-1	-1	100	0	4	7	111	-192	-81
2013-2014	0	0	0	122	0	5	6	133	-156	-23
Average	0	-1	-1	114	1	10	18	143	-201	-58









MBR0065 Page 1 of 1 9/2/2014 12:28:56PM